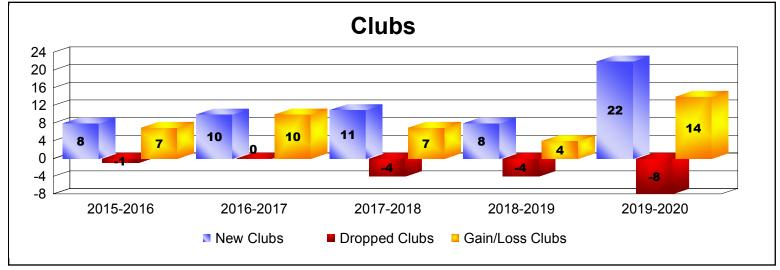
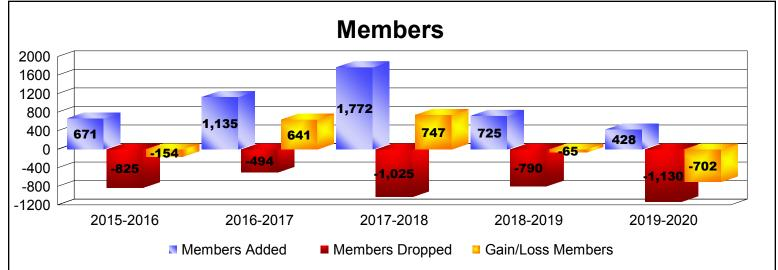
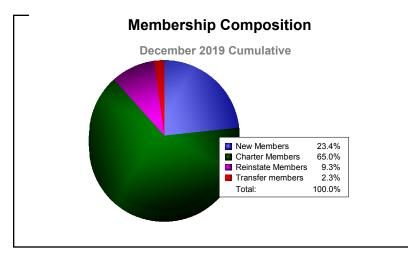
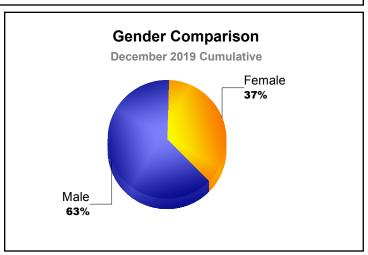
District 3233G1 As of December 2019 Cumulative

Year	New Clubs	Dropped Clubs	Gain/ Loss Clubs	New Members	Charter Members	Reinstate Members	Transfer Members	Total Member Added	Total Members Dropped	Gain/ Loss Members
2015-2016	8	-1	7	389	247	25	10	671	-825	-154
2016-2017	10	0	10	835	228	50	22	1135	-494	641
2017-2018	11	-4	7	971	729	59	13	1772	-1025	747
2018-2019	8	-4	4	488	176	47	14	725	-790	-65
2019-2020	22	-8	14	100	278	40	10	428	-1130	-702
Average	12	-3	8	557	332	44	14	946	-853	93









MBR0065 Page 1 of 1 1/6/2020 4:34:52AM